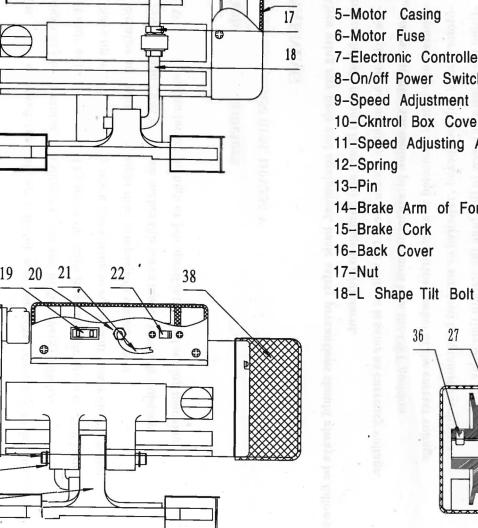
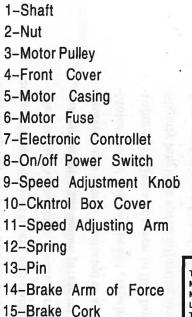


23 24

25

26

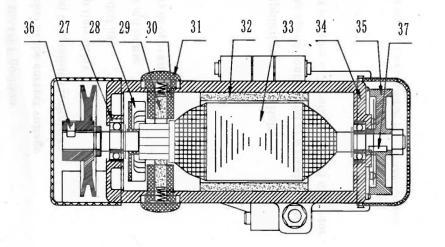




19-Light Socket 20-Terminal Block 21-Electrical Wire 22-Rotation Switch 23-Column Pin 24-Lock Washer 25-Mounting Bracket 26-Rubber Feet 27-Bearing 28-Fan Blade 29-Carbon Brush

30-Brush Holder 31-Brush Holder Cover 32-Magnetic Block 33-Rotoe 34-End Cover 35-Brake Pulley 36-Bolt 37-Key 38-Belt Cover

THE MANUFACTURER AND/OR DISTRIBUTOR HAS PROVIDED THE PARTS DIAGRAMIN THIS MANUAL AS AREFERENCE TOOL ONLY NELTHER THE MANUFACTURER NOR DLSTRIBUTOR MAKES ANY REPRESENTATION OF WARRANTY OF ANY KIND TO THE BUYER THAT HE OR SHE LS QUALIFIED TO MAKE ANY REPAIRS TO THE PRODUCT OR THAT HE OR SHE IS QUALIFIED TO REPLACE ANY PARTS OF THE PRODUCT IN FACT THE MANUFACTURER AND/OR DISTRIBUTOR EXPRESSLY STATES THAT ALL REPAIRS AND PARTS REPLACEMENTS SHOULD BE UNDERTAKENBY CERTIFIED AND LICENSED TECHNICIANS AND NOT BY THE BUYER THE BUYER ASSUMES ALL RISKAND LIABILITY ARISING OUT OF HIS OR HER REPAIRS TO THE ORIGINAL PRODUCT OR REPLACEMENT PARTS THERETO, OR ARISING OUT OF HIS OR HER INSTALLATION OF REPLACEMENT PARTS THERETO.



NOTE Some parts are listed and shown for illustration purpose only and might net be available individually as replacement parts

From the library of: Superior Sewing Machine & Supply LLC